BOX PATIO AWNINGS

IIILE	PAGE
COLOR CODE CHART - STANDARD COLORS	2
APEX (OEM MODEL)	4
SPECIFICATIONS	
APEX ILLUSTRATED PARTS LIST (OEM MODEL)	5
MIRAGE	6
MIRAGE ORDER FORM	
MIRAGE PART NUMBER CONFIGURATION	9
MIRAGE ILLUSTRATED PARTS LIST	10
FREEDOM WM (WALL MOUNT) PATIO AWNING	12
FREEDOM WM PART NUMBER CONFIGURATION	
FREEDOM WM PATIO AWNING ORDER FORM	
FREEDOM WM ILLUSTRATED PARTS LIST	16
FREESTYLE (OEM MODEL)	18
SPECIFICATIONS	18
FREESTYLE ILLUSTRATED PARTS LIST (OEM MODEL)	19
FREEDOM RM (ROOF MOUNT) PATIO AWNING	20
FREEDOM RM PART NUMBER CONFIGURATION	
FREEDOM RM PATIO AWNING ORDER FORM	
FREEDOM RM ILLUSTRATED PARTS LIST (4M AND SMALLER)	
FREEDOM RM ILLUSTRATED PARTS LIST - 4.5M & 5M (OEM MODEL)	26
CAMPOUT	
CAMPOUT ORDER FORM	
CAMPOUT (METRIC) ILLUSTRATED PARTS LIST	31
DISCONTINUED PRODUCTS	32

NOTE: Awnings marked as "OEM Model" are not available for aftermarket installations and upgrades. Information on these models is furnished for service reference.

070000-002r1

COLOR CODE CHART - STANDARD COLORS

VINYL OPTIONS	Color Key 1

DENIM STRIPE					
PATIO →	52 Sierra Brown	55 Bordeaux	57 Teal	58 Black/Gray	79 Ocean Blue
Weatherguard	00 White / 52 Brown	00 White / 55 Bordeaux	00 White / 57 Teal	00 White / 58 Black	00 White / 79 Blue
COMPANION →	9D Sierra Brown	9E Bordeaux	9F Teal	9G Black	9C Ocean Blue
Weatherguard	00 White / 9D Brown	00 White / 9E Bordeaux	00 White / 9F Teal	00 White / 9G Black	00 White / 9C Blue
DUNE STRIPE					_
PATIO →	8A Sierra Brown	8B Bordeaux	8C Teal	8D Black/Gray	8E Ocean Blue
Weatherguard	00 White / 8A Brown	00 White / 8B Bordeaux	00 White / 8C Teal	00 White / 8D Black	00 White / 8E Blue
COMPANION →	8A Sierra Brown	8B Bordeaux	8C Teal	8D Black/Gray	8E Ocean Blue
Weatherguard	00 White / 8A Brown	00 White / 8B Bordeaux	00 White / 8C Teal	00 White / 8D Black	00 White / 8E Blue
FADES					
PATIO -	LF Burgundy	LH Camel	LJ Blue Slate	LK Silver	LM Black
Weatherguard	00 White	00 White	00 White	00 White	00 White
SHALE FADES					
PATIO →	6A Burgundy	6B Camel	6C Blue	6D Silver	6E Black
Weatherguard	00 White	00 White	00 White	00 White	00 White
COMPANION →	6A Burgundy	6B Camel	6C Blue	6D Silver	6E Black
Weatherguard	00 White	00 White	00 White	00 White	00 White
PREMIUM RT					
PATIO →	7A Charcoal	7B Chocolate	7C Indigo		
Weatherguard	00 White / 7A Charcoal	00 White / 7B Chocolate	00 White / 7C Indigo		
COMPANION ->	7A Charcoal	7B Chocolate	7C Indigo		
Weatherguard	00 White / 7A Charcoal	00 White / 7B Chocolate	00 White / 7C Indigo		
CHECKERED		SOLID PRINT VINYL			
PATIO -	9A Checkered	00 Solid White	9G Solid Black		
Weatherguard	00 White	00 White	00 White / 9G Black		
COMPANION →	9A Checkered	00 Solid White	03 Solid Gray	62 Solid Black	
Weatherguard	00 White		,		

SOLID ACRYLIC FABRICS	COLOR KEY
-----------------------	-----------

10	Cadet Gray	38	Captain Navy	EA	Linen Tweed	TU	Beige	UY	Green
ŀ	For custom acrylic colors, go to www.carefreeofcolorado.com or www.e-carefree.com.								
ŀ	Please note: Custom acrylic colors are offered in solid or horizontal stripes.								

FULLVIEW FABRICS COLOR KEY 3

04	Black	82	Sierra Brown	85	Bordeaux	87	Ocean Blue	

POLYWEAVE FABRICS COLOR KEY 4

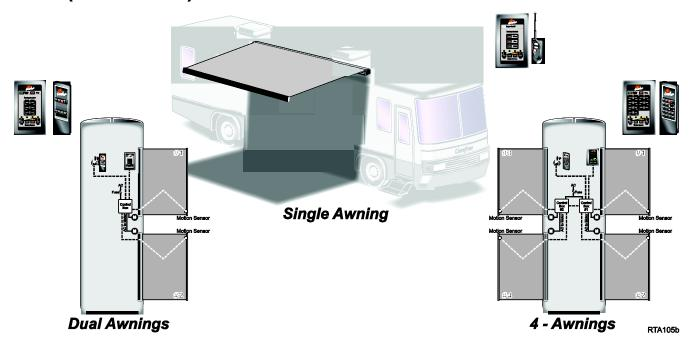
RA	Charcoal	RF	Taupe	RG	Black		
Polyweave available for select OEM installations and replacement canopies only. Limited colors available while							
SL	ipplies last. Polywe	eave ca	anopies are made	with ma	atchina Polyweave	Weatherguard.	

_ <u>A</u>	LUMAGUARD/ U NIC	GUARD COLORS		Color Key 5
2	25 Polar White	JV Black	23 Satin	

SUN	SUNBLOCKER/SIDEBLOCKER						COLOR KEY 6	
82	Sierra Brown	84	Navy	85	Bordeaux	88	Black	

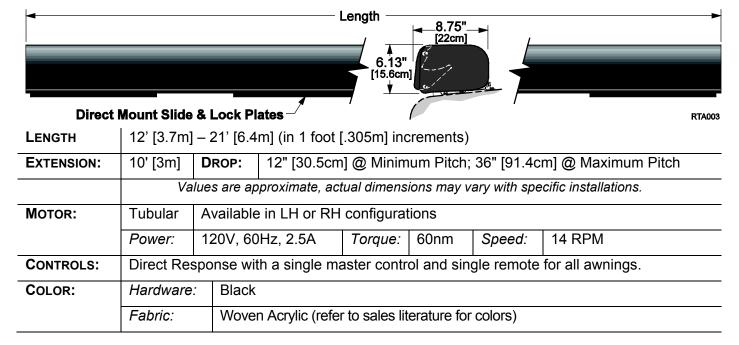
2 - 2 070000-002r1

APEX (OEM MODEL)



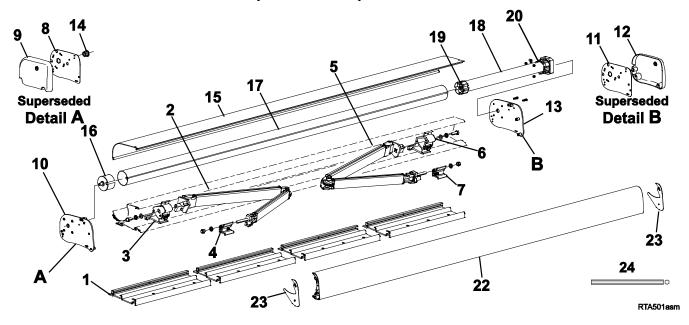
- > Integrated roof mounting. No components on the sidewall to interfere with coach graphics.
- > Available for single, double and quad configurations for total RV shade.
- Lateral arm design.
- > Adjustable pitch for optimal shade and rain run-off.
- ➤ Direct ResponseTM electronics detects canopy movement and helps prevent wind and weather damage by retracting the awning at pre-determined motion levels. System includes a wireless remote.
- > 110V operation.

SPECIFICATIONS



2 - 4 070000-002r1

APEX ILLUSTRATED PARTS LIST (OEM MODEL)




Item	Part Number	Description		Notes
1	R076744-006	Mounting Plate		
2	R001612BLK	Spring Arm Assy, LH		5
3	R062768-001	Knuckle, LH, Spring Arm		5
4	R019263-23L	Connector, LH, Lead Rail	Black	5
5	R001614BLK	Spring Arm Assy, RH		5,6
6	R062769-001	Knuckle, RH, Spring Arm		5,6
7	R019263-23R	Connector, RH, Lead Rail	Black	5,6
8	Superseded	End Plate, Housing, LH	FSO R001190XXX	2
9	Superseded	End Cap, LH	F30 R001190AAA	2
10	R001190XXX	End Plate Assy, LH		
11	Superseded	End Plate, Housing, RH	FCO D001101VVV	3
12	Superseded	End Cap, RH	FSO R001191XXX	3
13	R001191XXX	End Plate Assy, RH		
14	R062755-001	Glide Bushing, LH		4
15	R001257XXX-xxx	Top Cover	RH Motor	
	R001579PBL-xxx	Top Cover	LH Motor	
16	R001054	Plug, Roller Tube		
17	R001076-xxx.xx	Roll Bar	1 7/8 Dia	
18	R001055	Motor Assy		
19	R030886-001	Drive Gear, Motor		
20	R030885-001	Crown, Motor		
21		Canopy Replacement	See Canopy Order Form	
22	R001516PBLK-xx	Lead Rail		
23	R036624-006	End Plate, Lead Rail		7
24	030796-001	Hex Key, Manual Override	7mm	

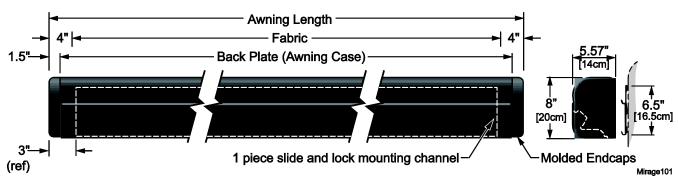
Notes:

- 1. XXX = Color; xxx = Length in inches.
- 2. LH end plate (8) and end cap (9) is superseded. Use R001190XXX End Plate Assy (10) for replacement.
- 3. RH end plate (11) and end cap (12) is superseded. Use R001191XXX End Plate Assy (13) for replacement.
- 4. Glide bushing (14) used with item 11 only.
- 5. Item 2 (LH Spring Arm Assy) includes items 3 and 4. Item 5 (RH Spring Arm Assy) includes items 6 and 7.
- 6. For awnings 19' and longer with center arm, use RH arm (item 5) for center arm.
- 7. Lead rail end plate (item 23) is universal and can be used on left or right side.

MIRAGE

Superior Strength and Technology in a Motorized Lateral Arm Box Awning





- Sleek, aesthetically pleasing look that blends with the coach.
- ➤ Motorized with Direct ResponseTM electronic controls.
- ➤ Direct ResponseTM electronics detects canopy movement and helps prevent wind and weather damage by retracting the awning at pre-determined motion levels. An RF remote is available with Direct Response.
- > Adjustable pitch (up to 20") for optimal shade and rain run-off.

SPECIFICATIONS

LENGTH:	12' - 21' [366cm - 640cm] (in 1 foot [30.5cm] increments)							
EXTENSION:	10' [3m]	DROP @ MIN. PITCH: 10" [25cm] DROP @ MAX. PITCH: 35" [89cm]						
	Value	s are approximate, actual dimensions may vary with specific installations.						
SUPPORT:	Lateral Sprin	Lateral Spring Arms 2 for 14' - 18'; 3 for 19' - 21'						
MOTOR:	Tubular	Standard RH configuration, LH configuration by request only						
	Power:	120V, 60Hz, 2.5A						
CONTROLS:	Direct Respo	onse						
Color:	Hardware:	White or Black						
	Fabric:	Woven Acrylic						
OPTIONS:	♦ Direct Re	Direct Response Electronic Package available as an upgrade for an existing Mirage						
	♦ Wireless	remote control is available with the Direct Response version.						
	◆ Additiona	al remotes are available.						

2 - 6 070000-002r1

MEASURING AND INSTALLATION TIPS:

- The MIRAGE awning measurement is end of case to end of case including the two standard end caps.
- The mounting bracket is 6.5" high and runs the length of the awning. The awning dimensions are shown on the previous page.
- The Mirage awning must be mounted into the coach structure to provide adequate support.
- For detailed information, refer to the installation and operations manuals.

ORDERING:

You will need to know the following information:

- Length of awning (in even foot increments). Length measurement is the actual length of the case including end caps.
- Canopy color.
- · Case color.
- Optional wireless remote control.
- All orders are custom and Non-Returnable.

SHIPPING:

• Cannot be shipped UPS. Applicable freight charges apply.

WARRANTY

The Mirage Awning is covered by the standard Carefree of Colorado 1 year Limited Warranty.

ON-LINE AT WWW.CAREFREEOFCOLORADO.COM

♦ Product Manuals ♦ Fabric Options ♦ Warranty Information

BOX PATIO AWNINGS

MIRAGE OR	DER FORM						
STEP 1:							
□ 110V Мотоя	RIZED WITH DIRECT RES	PONSE					
Would You Lik	KE TO PURCHASE THE	OPTIONAL	Wireless	R ЕМОТЕ C C	NTROL UPG	RADE KIT?	☐ YES
LENGTH:	□ 14' □ 15'	□ 16'	1 7'	□ 18'	1 9'	2 0′	□ 21'
STEP 2:	SELECT CANOPY C	OLOR					
☐ ACRYLIC	(Color Key 2)						
□ Custom	ACRYLIC	Color Co	<u>ode</u>	Nam	<u>ne</u>		
FOR STAN	DARD COLORS, REFER Carefree Fabric ar PLEASE N	<u>nd Hardw</u>	are Colors	AT WWW		fcolorado.	
STEP 3:	SELECT CASE COL						
□ WHITE	☐ BLACK	<u> </u>					
STEP 4:	DEALERSHIP INFOR	MATION					<i>A</i>
DISTRIBUTOR T	O BE BILLED THROUGH:						MANDATORYII Order Cannot Be Processed Without
	BRANCH:						Distributor Name
CAREFREE PRE	SIDENTS CLUB#:			P	PO#:		
DEALER NAME:							
Address:							
CITY:				_ STATE:		ZIP (ODE:
PHONE:				_ FAX:			
CONTACT NAME	: (IMPORTANT!)						
STEP 5:	SHIPPING INFORMA	TION					

STANDARD SHIPPING ONLY



Is the order information ACCURATE and COMPLETE? → Incomplete orders may delay processing & delivery!

- → All orders are custom manufactured and cannot be returned!

Orders can be placed via

Your Carefree Distributor or FAX: 1-303-460-8329 or on-line at www.e-carefree.com

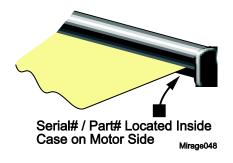
070000-002r1

MIRAGE PART NUMBER CONFIGURATION

Part Number: VW19UQ2510DR

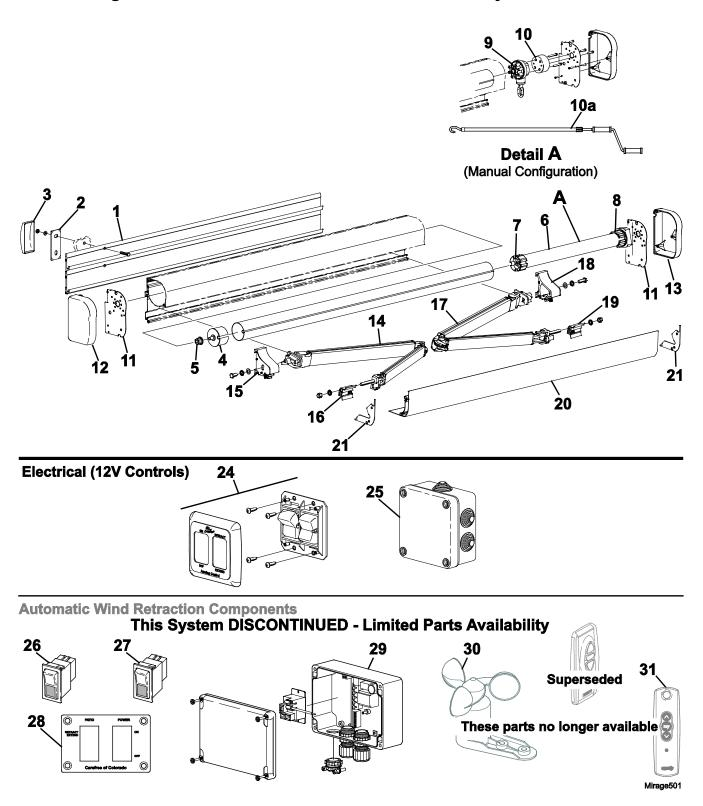
VW	19	EA	25	10	DR
Mirage Box Awning	19'	Linen Tweed	White	10' Extension	Direct Response
STYLE CODE	SIZE	CANOPY COLOR	CASE COLOR	EXTENSION	MOTORIZED/ DIRECT RESPONSE
vw w/ 10' arms	14' 15' 16' 17' 18' 19' 20' 21'	Carefree Fabric an	AGE 2. d Hardware Coloreofcolorado.com	rs AT	DR = Direct Response

SERIAL NUMBER/PART NUMBER LOCATION



MIRAGE ILLUSTRATED PARTS LIST

For Mirage Service Procedures and Parts Availability, Contact Carefree



Electronic components shown are not used for the Direct Response system.

For Direct Response Electronics, Refer to "ELECTRONIC SYSTEMS AND COMPONENTS"

2 - 10 070000-002r1

CAREFREE OF COLORADO

Item	Part Number	Description		Notes
1	R001077SAT-xxx	Mounting Plate		
2	R036333-001	Backing Plate		
3	R040548-001	Cover, Backing Plate		
4	R001054	End Plug, Roller Tube, Left		
5	R062755-001	Glide Bushing, LH		
6	R001055	Motor Assy		6
7	R030886-001	Drive Gear, Motor		6
8	R030885-001	Crown, Motor		6
9	R062779-001	Gear Assy, Hand Crank		
10	R040551-001	Spacer	Used w/ Hand Crank	
10a	R001546-RP	Crank Handle Assy		
11	R001052	End Plate, Housing		
12	R001051XXX	End Cap, Standard, LH		
13	R001056XXX	End Cap, Standard, RH		
14	R012531-XXL096	Spring Arm Assy, LH	8' extension	3, 9
	R001616XXX	Spring Arm Assy, LH	10' extension	3, 9
15	R062764-001	Knuckle, LH, Spring Arm, Mirage		3, 9
16	R019261-23L	Connector, LH, Lead Rail, Mirage		3, 9
17	R012531-XXR096	Spring Arm Assy, RH	8' extension	4
	R001617XXX	Spring Arm Assy, RH	10' extension	4
18	R062765-001	Knuckle, RH, Spring Arm, Mirage		4
19	R019261-23R	Connector, RH, Lead Rail, Mirage		4
20	R001173XXX-xxx	Lead Rail		7
21	R001053	End Plate, Lead Rail		
24	R019468-006	Switch Kit		
25	R060487-001	Relay Box		
26	R060443-004	Switch, SPST, Momentary ON	Ext/Ret	
27	R060443-005	Switch, DPST	ON/OFF	
28	R019633-006	Switch Plate		
29	R060452-001	Control Box	Wind Sensor	
30	NLA	Anemometer	Wind Sensor	5
31	NLA	Remote Control	Wind Sensor	
	ot Shown			
32	R012710-001	Hardware Pack, Motorized, Aftermarket		
33	R012459-001	Hardware Pack, OEM		

Notes:

- 1. XXX = Color; xxx = Length in inches.
- 2. End Caps w/ Lights and Speakers have been discontinued and are no longer available.
- 3. Item 14 (LH Spring Arm Assy) contains items 15 and 16 (LH Knuckle and Lead Rail Connector).
- 4. Item 17 (RH Spring Arm Assy) contains items 18 and 19 (RH Knuckle and Lead Rail Connector).
- 5. The anemometer is no longer available. The part is discontinued and no longer manufactured.
- 6. Motor (item 6) is furnished with drive gear (item 7) and crown (item 8).
- 7. If ordering lead rail (item 20) specify if awning is manual or motorized and if the gear or motor is LH or RH.
- 8. Switch Kit (item 24) contains switches and bezel. Kit replaces all previous 12V switches.
- 9. For awnings 19' and longer, use LH arm (item 14) for middle arm.

FREEDOM WM (WALL MOUNT) PATIO AWNING

- Compact, lightweight wall mounted box awning.
- > Fully retractable and self storing.
- Lateral spring arm design.
- Mounts using a standard awning rail, or mounting brackets when an awning rail is not available.
- Ground support arms store inside the lead rail and are easy to access.
- Can use the Buena Vista room for added living space.

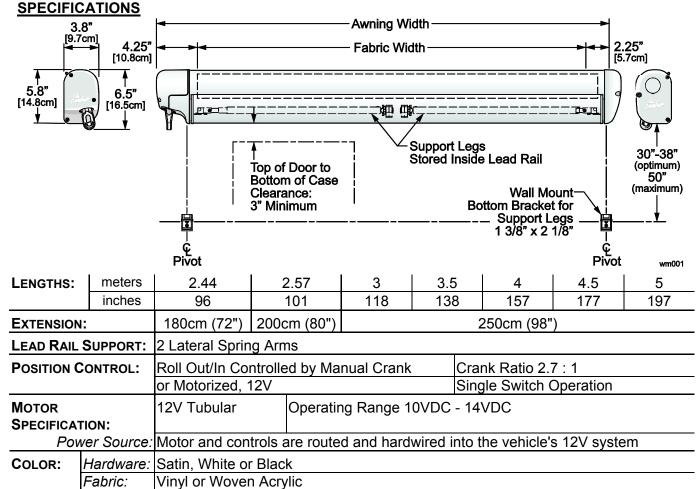


Easy to use manual crank operation with positive crank lock when closed





 Also available as 12V motorized with manual override



2 - 12 070000-002r1

MEASURING AND INSTALLATION TIPS:

- The awning measurement is end of case to end of case including the two end caps.
- Awning mounts using standard flat brackets or may be mounted using a standard awning rail.
- The awning must be mounted into the coach structure to provide adequate support.
- Manual model can be upgraded to the motorized model.
- For detailed information, refer to the installation and operations manuals.
- Maximum leg extension is 95".

ORDERING:

You will need to know the following information:

- Length of awning. Length measurement is the actual length of the case including end caps.
- Canopy color.
- Case color.
- Manual or 12V motorized.
- All orders are custom and Non-Returnable.

SHIPPING:

Cannot be shipped UPS. Applicable freight charges apply.

WARRANTY

• The Freedom WM Patio Awning is covered by the standard Carefree of Colorado 1 year Limited Warranty.

ON-LINE AT WWW.CAREFREEOFCOLORADO.COM

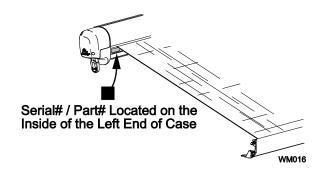
♦ Product Manuals
♦ Fabric Options
♦ Warranty Information

FREEDOM WM PART NUMBER CONFIGURATION

Example Part Number: 351015225TM

35	101	52	25	TM
Freedom WM	101"	Sierra Brown	White	TM
Patio Awning	[2.57 m]			
SERIES CODE	SIZE	CANOPY COLOR	CASE COLOR	MANUAL <u>OR</u> MOTORIZED
35 =	96"	AVAILABLE FABRICS:	STANDARD	TM = Motorized
Freedom WM	[2.44 m]	VINYL OPTIONS - PATIO	25 = WHITE	blank = Manual
(wall mount) Patio Awning	101"	(Color Key 1)	JV = BLACK	This field is blank for the
	[2.57 m]	ACRYLIC (COLOR KEY 2)	23 = SATIN	manual crank Freedom
	118"	CUSTOM ACRYLIC (SEE NOTES)		
	[3 m]	FOR STANDARD COLORS, RE	FER TO THE	
	138"	COLOR CHART ON PA	GE 2.	
	[3.5 m]	FOR CUSTOM ACRYLIC COLO		
	157"	Carefree Fabric and Hardwar www.carefreeofcolorad		
	[4 m]			
	177"	PLEASE NOTE: CUSTOM ACRYLIC OFFERED IN SOLID OR HORIZON		
	[4.5 m]	S. I ENED IN GOLD SIX HOMEON	011111 201	
	197"			
	[5 m]			

SERIAL NUMBER/PART NUMBER LOCATION



2 - 14 070000-002r1

FREEDOM WM	Patio Awning	ORDER FO	RM				
STEP 1: S	ELECT LENGTH						
2.44 m [96 in]		3 m 🔲 118 in]	3.5 m [[138 in]	□ 4 m [157 in]	4.5 m [177 in]	□ 5 m [197 in]	
WOULD YOU LIKE TO (not available for 2.44r	O PURCHASE THE BUE n or 2.57m awnings)	ENA VISTA ROO	m? □ YES				
STEP 2: S	TYLE						
☐ MANUAL CRANK	□ MANUAL CRANK □ 12V MOTORIZED						
STEP 3: S	ELECT CANOPY FA	BRIC AND CO	LOR				
☐ VINYL OPTIO (COLOR KEY 1)		ACRYLIC (COLOR K CUSTON					
Color Code	<u>Name</u>	Color Code	<u>Na</u>	<u>me</u>			
PLEA	Carefree Fabric ar	FOR CUSTOM And Hardware (· · · · · · · · · · · · · · · · · · ·	s, go to w.carefreeofo	colorado.com	ES.	
□ WHITE	□ BLACK □	Satin					
STEP 5: D	EALERSHIP INFORM	MATION				MANDATORYII	
DISTRIBUTOR T	O BE BILLED THROUG	ЭН:				Order Cannot Be Processed Without	
	Branc	:н:				Distributor Name	
CAREFREE PRESIDE	ENTS CLUB#:			PO#:			
DEALER NAME:							
Address:							
CITY:			STA	TE:	ZIP CODE:		
PHONE:			FAX	X :			
,	CONTACT NAME: (IMPORTANT!) EMAIL:						
	HIPPING INFORMAT						
STANDARD SHIP			ND DAY (SOI D DAY AIR FEES		ESTRICTIONS MAY EALER)	APPLY)	



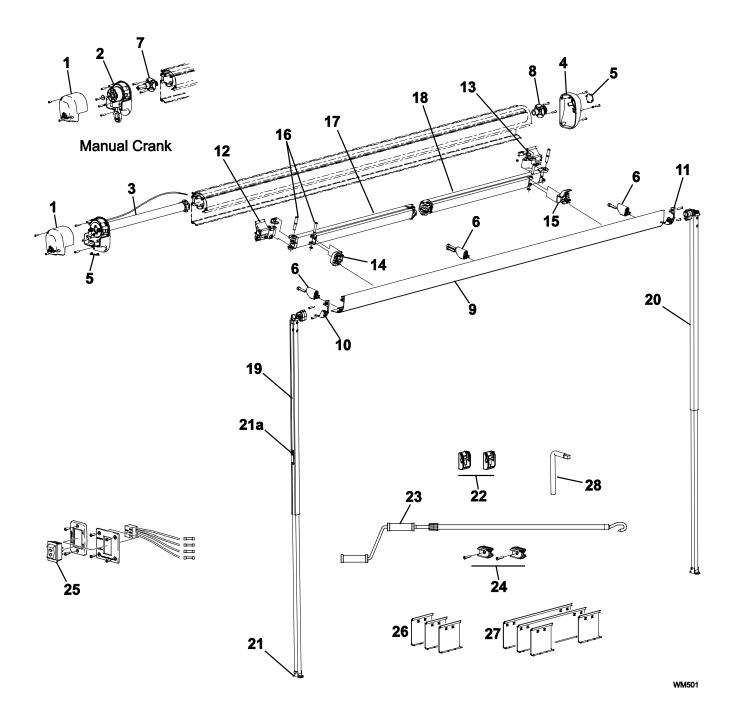
Is the order information ACCURATE and COMPLETE? → Incomplete orders may delay processing & delivery!

- → All orders are custom manufactured and cannot be returned!

Orders can be placed via

Your Carefree Distributor or FAX: 1-303-460-8329 or on-line at www.e-carefree.com

FREEDOM WM ILLUSTRATED PARTS LIST



2 - 16 070000-002r1

CAREFREE OF COLORADO

Item	Part Number	Description	No	otes
1	R001618XXX	End Cap, LH, Outer		
2	R001619XXX	Gear Assy, Manual Crank		3
3	R001637XXX	Motor Assy	4	ŀ,6
4	R001620XXX	End Cap, RH		
5	R040792XXX	Plug (-005=white;-006=black; -291=satin)		
6	R001621	Ramp Kit, Leadrail		
7	R001622	Roller Tube Endplug, LH		
8	R001623	Roller Tube Endplug, RH		
9	R001695XXX-xxx	Lead Rail	1	,2
10	R001624XXX	End Plate, Lead Rail, LH		
11	R001625XXX	End Plate, Lead Rail, RH		
12	R001626	Knuckle Assy, Case, LH		5 5
13	R001627	Knuckle Assy, Case, RH		5
14	R001628	Assy, Pivot, LH	;	5 5
15	R001629	Assy, Pivot , RH	;	5
16	R001630	Hardware Pack, Arm Attach, 1 Arm		
17	R012530-TB56L	Spring Arm Assy, LH Used with	2.2 Meter	5
	R012530-TB68L	Spring Arm Assy, LH Used with 2	.44 Meter	5 5 5 5 5
	R012530-TB76L	Spring Arm Assy, LH Used with 2	.57 Meter	5
	R012530-TB94L	Spring Arm Assy, LH Used with 3 M	eter & Up	5
18	R012530-TB56R	Spring Arm Assy, RH Used with	2.2 Meter	5
	R012530-TB68R	Spring Arm Assy, RH Used with 2	.44 Meter	5
	R012530-TB76R	Spring Arm Assy, RH Used with 2	.57 Meter	5
	R012530-TB94R	Spring Arm Assy,RH Used with 3 M		5
40	R012530-TB94M	Spring Arm Assy, Center Used on 4.5 and 5 m		5,8
19	R001654-003	Vertical Support Leg, LH Used with 1		7 7
	R001654-001	Vertical Support Leg, 3-piece, LH Used with 2.44 & 2		<i>7</i> 7
20	R001654-002 R001654-103	Vertical Support Leg, LH Vertical Support Leg, RH Used with 3 M Used with 3 M Used with 3 M	aler & Up	<i>7</i> 7
20	R001654-103	Vertical Support Leg, 3-piece, RH Used with 2.44 & 2		, 7
	R001654-101	Vertical Support Leg, 3-piece, RT1 Used with 2.44 & 2 Vertical Support Leg, RH Used with 3 M		, 7
21	R00394	Carport Foot	ster & Op	′
21a	R001657	Flipper Latch Kit, Orange		
22	R019283-231	Kit, Bottom Bracket, Satin	qty: 2	
	R019283-005	Kit, Bottom Bracket, White	qty: 2	
	R019283-006	Kit, Bottom Bracket, Black	qty: 2	
23	R001546-RP	Crank, Telescoping	4.7. =	
24	901072	Crank Handle Clip	qty: 2	
25	R001605	Switch Kit		6
26	R019311-001	Hardware Pack,FreedomWM,2.43-4m		
27	R019311-003	Hardware Pack,FreedomWM,4.5-5m		
28	901075	Manual Override Key		

NOTES 1. XXX = Color WHT = White; BLK = Black; GRY = Satin

- 2. -xxx = awning length (2.2m, 2.44m, 2.57m, 3m, 3.5m, 4m, 4.5m, 5m)
- 3. Gear Assy (item 2) includes gear and inner End Cap assembled. Parts not available separately.
- 4. Motor Assy (item 3) includes motor, inner End Cap, bearing and one-way drive. Parts not available separately.
- 5. Attaching hardware not included with spring arm assemblies. Order item 16.
- 6. A motor upgrade kit (SR0097XXX) is available for manual crank awnings and includes motor assembly (item 3), switch kit (item 25) and attaching hardware.
- 7. Original vertical support legs uses a gray flipper latch. Replacement latch kit is R00144. Kit not available if leg has orange flipper latch.
- 8. The middle spring arm is different than the outer arms. Center arms can be identified by the blue dot located on or near the case connector of the arm. Do not use center arms for replacing outer arms, do not use outer arms to replace the center arm.

FREESTYLE (OEM MODEL)

- First 12V box awning available with Carefree's Direct Response[™] Electronics.
- Compact, lightweight wall mounted box awning.
- > Lateral spring arm design.
- Mounting brackets are standard and included with the awning.
- > Adjustable pitch
- > No vertical support arms are required.
- Easy to use manual override to close the awning if power is lost.



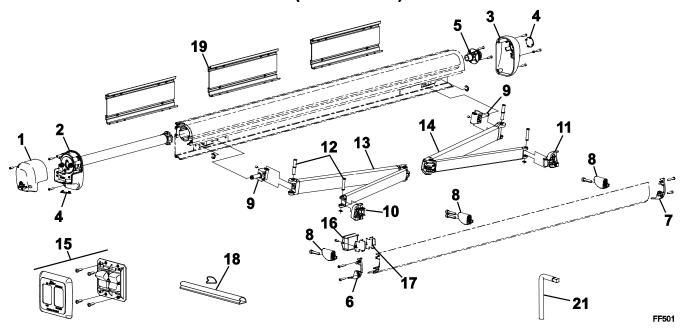
SPECIFICATIONS



						WINOUTE
LENGTHS	meters	3.0	3.5	4	4.5	5.0
	feet	9.8	11.5	13	14.75	16.4
EXTENSIO	EXTENSION: 250cm [98"]					
LEAD RA	L SUPPORT: 2 Lateral Spring Arms (4m and smaller); 3 Lateral Spring Arms (4.5m & 5m)					n & 5m)
POSITION	CONTROL:	12V Motorized w	tubular motor			
		12V Direct Respo	onse – Standard			
Power S	wer Source: Motor and controls are routed and hardwired into the vehicle's 12V system					system
Color:	Hardware:	Satin, White or Black				
	Fabric:	Vinyl or Woven Acrylic (Refer to sales literature for available colors.)				

2 - 18 070000-002r1

FREESTYLE ILLUSTRATED PARTS LIST (OEM MODEL)



Item	Part Number	Description		Notes
1	R001618XXX	Endcap, LH, Outer		1
2	R001712XXX	Motor Assy, LH		1,2
3	R001620XXX	Endcap, RH		1
4	R040792-005	Plug, White		
	R040792-006	Plug, Black		
5	R001623	Roller Tube Endplug, RH		
6	R001624XXX	End Plate, Lead Rail, LH		1
7	R001625XXX	End Plate, Lead Rail, RH		1
8	R001621	Ramp Kit, Leadrail		
9	R001677	Pivot Assy, Case		3
10	R001678	Pivot Assy, Lead Rail, LH		3
11	R001680	Pivot Assy, Lead Rail, RH		3
12	R001630	Hardware Pack, Arm Attach, 1 Arm		
13	R012530-TB94L	Spring Arm Assy, LH		3
14	R012530-TB94R	Spring Arm Assy, RH		3
	R012530-TB94M	Spring Arm Assy, Center Used on 4.5 a	nd 5 meter only	3,4,6
15	R019468-006	Switch Kit		
16	R060686-002	Sensor/Control Module		
17	R001679	Bracket Kit, Sensor		
18	R040616-006	Cable Channel, Black		
	R040616-005	Cable Channel, White		
19	019867-001	Bracket Kit, 3m-4m		5
	019867-002	Bracket Kit, 4.5m-5m		5
20	019868-001	Screw Pack, Awning Mount, 3m-4m	Not Shown	
	019868-002	Screw Pack, Awning Mount, 4.5m-5m	Not Shown	
21	901075	Manual Override Key		
22	R060701-001	Wire Harness	not shown	


NOTES 1. XXX = Color; WHT = White; BLK = Black; GRY = Satin

- 2. Motor Assy (item 2) includes motor, inner end cap, bearing and one-way drive. Parts not available separately.
- 3. Attaching hardware not included with spring arm assemblies. Order item 12.
- 4. Center arm for 4.5m and 5m awnings uses pivot assembly (item 11).
- 5. Bracket kit 3m-4m contains 3 brackets and screws. Bracket Kit for 4.5m-5m contains 4 brackets. Bracket kits do not include awning mounting screws; order item 20.
- 6. The middle spring arm is different than the outer arms. Center arms can be identified by the blue dot located on or near the case connector of the arm. Do not use center arms for replacing outer arms, do not use outer arms to replace the center arm.

FREEDOM RM (ROOF MOUNT) PATIO AWNING


- Compact design.
- > Lightest weight roof mounted box awning.
- > Self contained, mounts using concealed mounting brackets.
- > Mounting brackets available for most applications.
- > Fully retractable and self storing.
- > Lateral spring arm design.
- > Ground support arms store inside the lead rail and are easy to access.
- > Can use the Buena Vista room for added living space.





Easy to use manual crank operation with positive crank lock when closed;

 Also available as 12V motorized;



SPECIFICATIONS

Widths:	meters	2.44	2.57	3	3.5	4
	inches	96	101	118	138	157
Extension:		180cm (72")	200cm (80")		250cm (98")	

LEADING EDGE POSITION ACTUATION AND CONTROL

Power:	Lateral Arm Spring	Minimum Tension Open	
Position Control:	Motorized:	Roll Out/In Controlled by Electrical Motor	
	Manual:	Roll Out/In Controlled by Manual Crank (crank ratio = 2.7:1)	
	Note: 4.5 meter and 5 meter awnings are only available in the motorized configuration.		

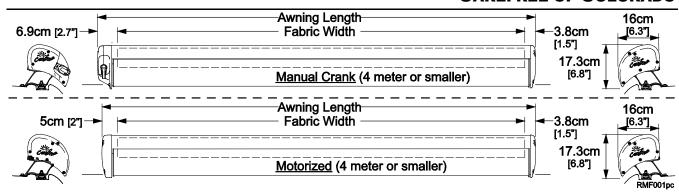
MOTOR SPECIFICATIONS

Motor Type:	Tubular	
Power:	12VDC <i>Minimum: 1</i>	0VDC Output: 30 Watts
	Nominal Current: 2.5Amps	Max Current: 14Amps (stall @ min voltage)
Power Source:	Motor and switch is routed and	hardwired into the vehicle's 12V system
Torque	Continuous: 6Nm/4.5 ft-lbs.	Tightening: 18Nm/13.2 ft-lbs.
Speed	15 rpm	
0	_	

COLORS AVAILABLE

Case	2.44 meter – 4 meter: Satin, White or Black	4.5 meter – 5 meter; White or Black only
Fabric:1	Vinyl or Woven Acrylic	

2 - 20 070000-002r1



MEASURING AND INSTALLATION TIPS:

- For manual awning, actual measurement is 2" smaller than stated size; for motorized version, actual measurement is 2.69" smaller than stated size.
- Awning is mounted using concealed brackets.
- Mounting brackets available for some applications.
- The awning must be mounted into the vehicle structure to provide adequate support.
- Two bracket kits are available. For 4m and smaller, the sprinter bracket kit includes hardware to attach to the sprinter roof channel. The 2nd kit are brackets used for flat roof applications.
- For detailed information, refer to the installation and operations manuals.
- Maximum leg extension is 97".

ORDERING:

You will need to know the following information:

- Length of awning. Length measurement is the actual length of the case including end caps.
- Canopy color.
- Case color.
- Manual or 12V motorized.
- Type of Bracket
- All orders are custom and Non-Returnable.

SHIPPING:

Cannot be shipped UPS. Applicable freight charges apply.

WARRANTY

The Freedom RM Patio Awning is covered by the standard Carefree of Colorado 1 year Limited Warranty.

ON-LINE AT WWW.CAREFREEOFCOLORADO.COM

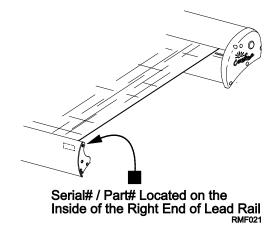
◆ Product Manuals ◆ Fabric Options ◆ Warranty Information

FREEDOM RM PART NUMBER CONFIGURATION

Example Part Number: BY1015225TM

BY	101	52	25	TM
Freedom RM Patio Awning	101" [2.57 m]	Sierra Brown	White	ТМ
SERIES CODE	SIZE	CANOPY COLOR	CASE COLOR	MANUAL <u>OR</u> MOTORIZED
BY = Freedom RM (roof mount) Patio Awning	96" [2.44m] 101" [2.57 m] 118" [3 m] 138" [3.5 m] 157" [4 m]	AVAILABLE FABRICS: VINYL OPTIONS – PATIO (COLOR KEY 1) ACRYLIC (COLOR KEY 2) CUSTOM ACRYLIC (SEE NOTES) FOR STANDARD COLORS, RE COLOR CHART ON PARAMETERS (COLOR CHART ON PARAMETERS) FOR CUSTOM ACRYLIC COLOR CAREFREE Fabric and Hardware www.carefreeofcolorade PLEASE NOTE: CUSTOM ACRYLIC OFFERED IN SOLID OR HORIZON	RS, GO TO RE Colors at COLORS ARE	TM = Motorized blank = Manual This field is blank for the manual crank Freedom The 4.5m and 5m are only available as motorized.

SERIAL NUMBER/PART NUMBER LOCATION



2 - 22 070000-002r1

FREEDOM RM PATIO AWNING	ORDER FORM	
STEP 1: SELECT LENGTH		
□ 2.44 m □ 2.57 m [96 in] [101 in]	□ 3 m □ 3.5 m [118 in] [138 in]	□ 4 m [157 in]
WOULD YOU LIKE TO PURCHASE THE BU (not available for 2.44m &2.57m awnings)	JENA VISTA ROOM? U YES	
STEP 2: AWNING STYLE		
☐ MANUAL CRANK ☐ 12V MOTO	RIZED	
STEP 3: BRACKET STYLE		
☐ FLAT ROOF (BS0001)	☐ SPRINTER VAN (BS0002) (uses the Sprinter roof channel, substitute channel vehicles without the OEM installed channels)	els included in kit for
STEP 4: SELECT CANOPY F	ABRIC AND COLOR	
☐ VINYL OPTIONS - PATIO (COLOR KEY 1)	□ ACRYLIC (COLOR KEY 2) □ CUSTOM ACRYLIC	
<u>Color Code</u> <u>Name</u>	<u>Color Code</u> <u>Name</u>	
Carefree Fabric a	FOR CUSTOM ACRYLIC COLORS, GO TO INDICATE TO THE COLORS, GO TO INDICATE TO THE COLORS, GO TO INDICATE TO THE COLORS AT INDICATE THE COLORS ARE OFFERED IN SOLID OR HORIZON	ndo.com
STEP 5: SELECT CASE COL	OR	
☐ WHITE ☐ BLACK ☐ SAT	N	
STEP 6: DEALERSHIP INFOR	MATION	1
DISTRIBUTOR TO BE BILLED THROUGH:		MANDATORYII Order Cannot Be Processed Without Distributor Name
Branch:		
CAREFREE PRESIDENTS CLUB#:	PO#:	
Dealer Name:		
Address:		
CITY:	STATE: ZIP	CODE:
PHONE:	FAX:	
CONTACT NAME: (IMPORTANT!)	EMAIL:	
STEP 7: SHIPPING INFORMA		
☐ STANDARD SHIPPING ☐ NEXT DA (ALL NEXT	Y SECOND DAY (SOME LOCATION RESTRICTIO DAY AND SECOND DAY AIR FEES ARE PAID BY DEALER	



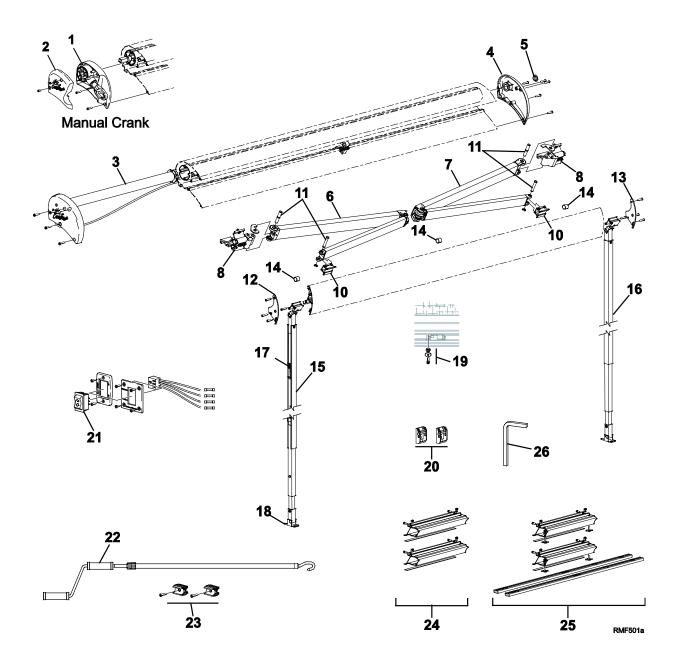
IS THE ORDER INFORMATION ACCURATE AND COMPLETE?

- → Incomplete orders may delay processing & delivery!
- → All orders are custom manufactured and cannot be returned!

Orders can be placed via

Your Carefree Distributor or FAX: 1-303-460-8329 or on-line at www.e-carefree.com

FREEDOM RM ILLUSTRATED PARTS LIST (4M AND SMALLER)



2 - 24 070000-002r1

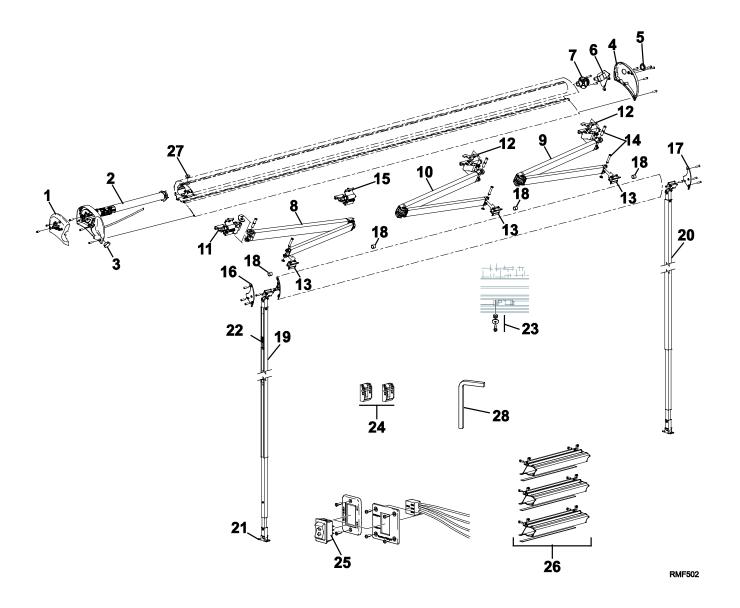
CAREFREE OF COLORADO

Item	Part Number	Description	Notes	
1	R001593WHT	Crank Assy, White		
	R001593BLK	Crank Assy, Black		
	R001593SAT	Crank Assy, Satin		
2	R037361-005	Endcap Outer, Manual, LH, White		
	R037361-006	Endcap Outer, Manual, LH, Black		
	R037361-001	Endcap Outer, Manual, LH, Satin		
3	R001647WHT	Motor Assembly, White	3,4	
	R001647BLK	Motor Assembly, Black	3,4	
	R001647SAT	Motor Assembly, Satin	3,4	
4	R001594WHT	Endcap Assy, RH, White		
	R001594BLK	Endcap Assy, RH, Black		
	R001594SAT	Endcap Assy, RH, Satin		
5	R040792XXX	Plug (-005=white;-006=black; -291=satin)		
6	R012530-TB68L	Spring Arm Assy, LH Used with 2.44 Meter	1	
	R012530-TB76L	Spring Arm Assy, LH Used with 2.57 Meter		
	R012530-TB94L	Spring Arm Assy, LH Used with 3 Meter & Up	1	
7	R012530-TB68R	Spring Arm Assy, RH Used with 2.44 Meter	1	
	R012530-TB76R	Spring Arm Assy, RH Used with 2.57 Meter	1	
	R012530-TB94R	Spring Arm Assy,RH Used with 3 Meter & Up	1	
8	R019280-001	Connector Assy, Case, LH	1,6	
9	R019280-002	Connector Assy, Case, RH	1,6	
10	R001776	Connector Assy, Lead Rail	1,7	
11	R001595	Hardware Pack, Arm Attach, 1 Arm	,	
12	R035389-005	Lead Rail End Plate, LH, White		
	R035389-006	Lead Rail End Plate, LH, Black		
	R035389-001	Lead Rail End Plate, LH, Satin		
13	R035388-005	Lead Rail End Plate, RH, White		
	R035388-006	Lead Rail End Plate, RH, Black		
	R035388-001	Lead Rail End Plate, RH, Satin		
14	R001691	Lead Rail Guide Kit pkg of 4		
15	R001655-003	Vertical Support Leg, LH Used with 2.44 Meter		
	R001655-001	Vertical Support Leg, LH Used with 2.57 & 3 Meter		
	R001655-002	Vertical Support Leg, LH Used with 3.5 Meter & Up		
16	R001655-103	Vertical Support Leg, RH Used with 2.44 Meter		
	R001655-101	Vertical Support Leg, RH Used with 2.57 & 3 Meter		
	R001655-102	Vertical Support Leg, RH Used with 3.5 Meter & Up		
17	R001657	Flipper Latch Kit, Orange	5	
18	R00394	Carport Foot		
19	R001690	Leg Support Kit (contains 2 ea screw, washer and spacer)		
20	R019283-005	Kit, Bottom Bracket, White pkg of 2		
	R019283-006	Kit, Bottom Bracket, Black pkg of 2		
	R019283-231	Kit, Bottom Bracket, Satin pkg of 2		
21	R001605	Switch Kit		
22	R001546-RP	Crank Handle		
23	901072	Crank Handle Clip pkg of 2		
24	BS0001	Bracket Kit (includes 2 brackets and hardware) Flat Roof		
25	BS0002	Bracket Kit (includes 2 brackets and hardware) Sprinter Roof	2	
26	901075	Manual Override Key		

Notes:

- 1. Attaching hardware not included with assemblies. Order item 11.
- 2. Sprinter brackets require the Sprinter roof channel . Substitute channels included in kit for vehicles without the OEM installed channels.
- 3. Motor assy (item 3) includes motor, bearing, one-way drive and end cap. Motor components not available separately.
- 4. A motor upgrade kit (SR0098XXX) is available for manual crank awnings and includes motor assembly (item 3), switch kit (item 18) and attaching hardware.
- 5. Original vertical support legs uses a gray flipper latch. Replacement latch kit is R00144.
- 6. If replacing an original fixed pitch case connector, replace both case connectors.
- 7. If replacing an original fixed pitch lead rail connector, replace both lead rail connectors.

FREEDOM RM ILLUSTRATED PARTS LIST - 4.5M & 5M (OEM MODEL)



2 - 26 070000-002r1

CAREFREE OF COLORADO

Item	Part Number	Description		
1	R037361-005	Endcap Outer, Manual, LH, White		
	R037361-006	Endcap Outer, Manual, LH, Black		
2	R001685WHT	Motor Assembly, White	2	
	R001685BLK	Motor Assembly, Black	2	
3	R001688WHT	Plug, LH, White		
	R001688BLK	Plug, LH, Black		
4	R001686WHT	Endcap Assy, RH, White		
	R001686BLK	Endcap Assy, RH, Black		
5	R001687WHT	Plug, RH, White		
	R001687BLK	Plug, RH, Black		
6	R001689	Roller Tube Guide		
7	R001623	End Plug, Roller Tube		
8	R012530-TB94L	Spring Arm Assy, LH	1	
9	R012530-TB94R	Spring Arm Assy, RH and Center		
10	R012530-TB94M	Spring Arm Assy, Center Used on 4.5 and 5 meter only	1,3	
11	R019280-001	Connector Assy, Case, LH	1,4	
12	R019280-002	Connector Assy, Case, RH	1,4	
13	R001776	Connector Assy, Lead Rail	1,5	
14	R001595	Hardware Pack, Arm Attach, 1 Arm	1	
15	R001692	Tray Support	1	
16	R035389-005	Lead Rail End Plate, LH, White	1	
	R035389-006	Lead Rail End Plate, LH, Black	1	
17	R035388-005	Lead Rail End Plate, RH, White		
	R035388-006	Lead Rail End Plate, RH, Black		
18	R001691	Lead Rail Guide Kit pkg of 4		
19	R001655-002	Vertical Support Leg, LH		
20	R001655-102	Vertical Support Leg, RH		
21	R00394	Carport Foot		
22	R001657	Flipper Latch Kit, Orange		
23	R001690	Leg Support Kit (contains 2 ea screw, washer and spacer)		
24	R019283-005	Kit, Bottom Bracket, White qty: 2		
	R019283-006	Kit, Bottom Bracket, Black qty: 2		
25	R001605	Switch Kit		
26	R014644-201	Bracket Kit (includes 3 brackets and hardware) Flat Roof		
27	R001594XXX	Plug		
28	901075	Manual Override Key		

Notes:

- 1. Attaching hardware not included with arm assemblies. Order item 14.
- 2. Motor assy (item 3) includes motor, bearing, one-way drive and end cap. Motor components not available separately.
- 3. The middle spring arm is different than the outer arms. Center arms can be identified by the blue dot located on or near the case connector of the arm. Do not use center arms for replacing outer arms, do not use outer arms to replace the center arm.
- 4. If replacing an original fixed pitch case connector, replace all case connectors.
- 5. If replacing an original fixed position lead rail connector, replace all lead rail connectors.

BOX PATIO AWNINGS

CAMPOUT





Awning shown with optional awning mat (left) and optional Buena Vista room (above).

- Easy setup. One person can set up the awning.
- > The rolled up awning stores in a heavy duty zippered vinyl bag attached to the RV.
- Self-storing arms and braces simply fold up into the lead bar.
- Easy to adjust flip-lock levers make arm and bracket adjustment quick and easy.
- The pitch can be set to optimize shade and rain run-off.
- The vertical support arms can be attached to the RV or set in the carport position to provide an open walkway from the side of the awning.
- Simple Installation.
- Can use the Buena Vista room for added living space.

SPECIFICATIONS

METRIC	Length	2.57meters (101")	3 meters (118")	3.5 meters (138")	4 meters (157")
	Extension	200cm (79")		250cm (98")	
LEAD RAIL 2 Telescoping Fold Down Support Arms (stores in lead rail)					
SUPPORT: 2 Telescoping Rafters (stores in lead rail)					
COLOR:	Storage Bag:	rage Bag: White			
	Fabric:	Vinyl			

NOTES FOR METRIC CAMPOUT:

- 1. All lead rails are one-piece.
- 2. Awning size refers to the length of the bag. The lead rail is approximately 6" shorter than the stated awning size. The actual fabric will measure 1" less than the lead rail.
- 3. Maximum leg extension is 97".
- 4. Awning must slide into an awning rail that is mounted on a relatively flat surface, with a minimum mounting area equal to the length of the bag, and with 6½" of clearance below the rail.
- 5. Storage bag available in white only.
- 6. All orders are custom and Non-Returnable.

2 - 28 070000-002r1

SHIPPING:

Applicable freight charges apply.

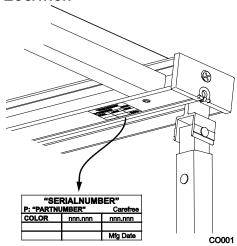
WARRANTY

The Campout Awning is covered by the standard Carefree of Colorado 1 year Limited Warranty.

ON-LINE AT WWW.CAREFREEOFCOLORADO.COM

◆ Product Manuals ◆ Fabric Options ◆ Warranty Information

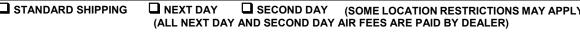
SERIAL NUMBER/PART NUMBER LOCATION



Use of serial tag started in 2010. Earlier units do not have a tag.

BOX PATIO AWNINGS

CAMPOUT ORDER FORM						
STEP 1:	SELECT MODEL & LE	NGTH				
LENGTH □ 2.57meters (101")		☐ 3 meters (118	") 🚨 3.5 meters	(138")		
STEP 2:	SELECT CANOPY CO	LOR				
UNYL OI (COLOR KE	PTIONS - PATIO EY 1)					
Color Code	<u>Name</u>					
	FOR STANDAR	D COLORS, REFER TO	THE COLOR CHART O	N PAGE 2.		
STEP 3:	STORAGE BAG COLO	R				
CAMPOUT AWN	ING IS AVAILABLE WITH W	HITE BAG ONLY				
STEP 4:	DEALERSHIP INFORM	ATION		MANDATORYII		
DISTRIBUTOR T	O BE BILLED THROUGH:			Order Cannot Be Processed Without		
	BRANCH:			Distributor Name		
CAREFREE PRE	ESIDENTS CLUB#:		PO#:			
DEALER NAME:						
ADDRESS:						
CITY:			STATE:	ZIP CODE:		
PHONE:			FAX:			
CONTACT NAME:	(IMPORTANT!)		EMAIL:			
STEP 5:	SHIPPING INFORMATION	ON		-		
STANDARD S	HIPPING 🔲 NEXT DAY	SECOND DAY	(SOME LOCATION RES	FRICTIONS MAY APPLY)		





IS THE ORDER INFORMATION ACCURATE AND COMPLETE?

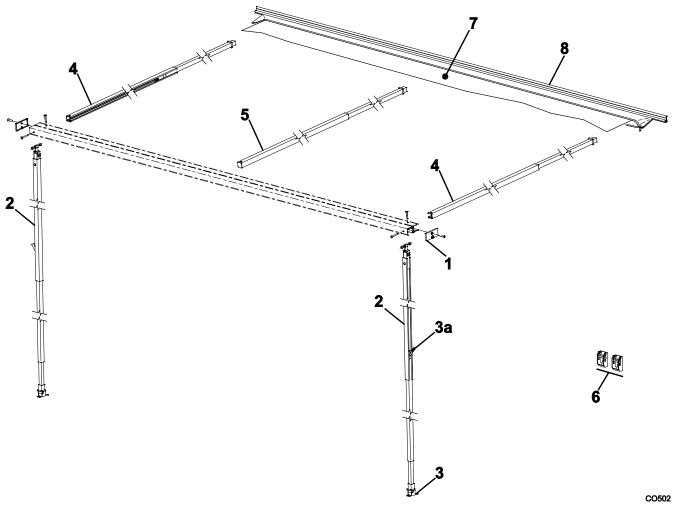
- → Incomplete orders may delay processing & delivery!
- → All orders are custom manufactured and cannot be returned!

Orders can be placed via

Your Carefree Distributor or FAX: 1-303-460-8329 or on-line at www.e-carefree.com

070000-002r1

CAMPOUT (METRIC) ILLUSTRATED PARTS LIST



Item	Part Number	Description		
1	R00396	End Cap	pkg of 2	
2	R001006	Vertical Support Arm Assembly, Complete	te 2.57 & 3 meter	
	R001638	Vertical Support Arm Assembly, Complete	te 3.5 & 4 meter	
3	R00394	Carport Foot		
3a	R001657	Flipper Latch Kit, Orange		
4	R001639	Rafter	2.57 meter	
	R001656	Rafter	3, 3.5 & 4 meter	
5	R001640	Rafter, Center	used with 3.5 & 4 meter only	
6	R019283-231	Bottom Bracket Kit	pkg of 2	
7		Canopy Only	Refer to Canopy Order Form	
8		Awning Rail	See Hardware and Accessories	

BOX PATIO AWNINGS

DISCONTINUED PRODUCTS

The following products have been discontinued and are no longer available. Limited parts availability. Refer to PC supplement 052580 -DIS for available parts.

PATIO AWNINGS

One-Touch

Quick 'N' EZ

Super Sport

Sidewinder II

Freedom Patio (series code TW)

Freedom Patio (series code AV)

WINDOW & OTD AWNINGS

Omega

Omega II

Guardi-Awn

12V Window Awning

Manual Window Awning (Standard and XL)

Freedom OtD Slider - Manufactured Prior to Sept 2008

Freedom OtD Slider - Manufactured After Sept 2008

Freedom Window & OtD - Manufactured Prior to Sept 2008

Freedom Window & OtD - Manufactured After Sept 2008

SLIDEOUT AWNINGS

Summit w/ Lift Arms

SOKII with Manual Lock

2 - 32 070000-002r1